Code No: A109210201

R09

Set No. 2

II B.Tech I Semester Examinations, December 2011 MATHEMATICS-III Common to ICE, E.COMP.E, ETM, EIE, ECE, EEE

Time: 3 hours

Max Marks: 75

Answer any FIVE Questions All Questions carry equal marks *****

- 1. (a) S.T. $x^3 = \frac{2}{5}P_3(x) + \frac{3}{5}P_1(x)$.
 - (b) Express $f(x) = 2x + 10x^3$ interms of legendre polynomials. [15]
- 2. (a) If G = (V, E) be an undirected graph with 'e' edges. Then prove that the sum of the degrees of all the vertices of the graph is twice the number of vertices.
 - (b) Write the adjacency Matrix to represent the graph (Figure 1). [8+7]

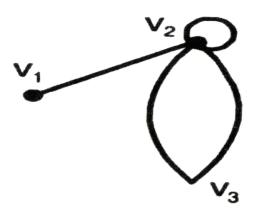


Figure 1:

- 3. (a) S.T. $\int_0^{\pi/2} \sqrt{\cos\theta} d\theta = \frac{1}{2} \Gamma\left(\frac{1}{4}\right) \Gamma\left(\frac{3}{4}\right)$ (b) Evaluate $4 \int_0^\alpha \frac{x^2}{1+x^4} dx$ Using $\beta - \Gamma$ functions [15]
- 4. (a) Evaluate $\int_{0}^{\infty} \frac{Sinx}{x^2+4x+5} dx$
 - (b) Evaluate by Residue theorem $\int_{c} \frac{z-1}{(z+1)^2(z-2)} dz$ where C: |z-i| = 2 [7+8]
- 5. (a) Show that the transformation $w = \cos z$ maps the half of the z-plane to the right of the imaginary axis into the entire w-plane.
 - (b) Show that the transformation maps the family of line parallel to y-axis to ellipse. [8+7]

6. (a) Evaluate
$$\int_{c} \frac{3z^2 + 7z + 1}{z+1} dz$$
 where C: $|z+i| = 1$

R09

Set No. 2

(b) Evaluate $\int_{c} \frac{z^2 - z + 1}{z - 1} dz$ where C: |z| = 1/2 taken in anticlockwise sense [15]

7. For the function $f(z) = \frac{2z^3+1}{z^2+z}$ find

Code No: A109210201

- (a) Find the Taylsor's series expansion of about z = 3.
- (b) Explain $f(z) = \cos z$ in Taylor's series about z = [15]
- 8. P.T. The function f(z) defined by f(z) = $\begin{cases} \frac{x^3(1+i)-y^3(1-i)}{x^2+y^2} & ; (z \neq 0) \\ 0 & ; (z = 0) \end{cases}$ is continuous and the C-R equations are satisfied at the origin, yet f¹(0) does not exists. [15]

Code No: A109210201

R09

Set No. 4

Max Marks: 75

II B.Tech I Semester Examinations, December 2011 MATHEMATICS-III Common to ICE, E.COMP.E, ETM, EIE, ECE, EEE

Time: 3 hours

Answer any FIVE Questions All Questions carry equal marks ****

1. (a) Express the following interms of legendre polynomials $4x^3-2x^2-3x+8$.

(b) Evaluate
$$\int_{-1}^{1} x^2 U_3(x) dx.$$
 [15]

- 2. (a) Find whether the function $u = \log |z|^2$ is harmonic. If so, find the analytic function whose real part is u.
 - (b) Separate the real and imaginary parts of $i^{log(1+i)}$. [15]

3. (a) Evaluate
$$\int_0^1 \frac{x^2}{\sqrt{1-x^5}} dx$$
 interms of Beta function.
(b) S.T. $J_{5/2}(x) = \sqrt{\frac{2}{\pi x}} \left\{ \frac{3-x^2}{x^2} \sin x - \frac{3}{x} \cos x \right\}$

4. (a) Evaluate
$$\int_C \frac{z-3}{z^2+2z+5}$$
 where C is
i. $|z| = 1$
ii. $|z+1-i| = 2$
iii. $|z+1+i| = 2$ [15]
(b) Evaluate $\int_C \frac{5z^2-3z+2}{(z-1)^3} dz$ where c is any simple closed curve enclosing $z = 1$ [15]

- 5. (a) Evaluate $\int_{0}^{\infty} \frac{1}{1+x^6} dx$
 - (b) Evaluate by Residue theorem $\int_{c} \frac{4z^2 4z + 1}{(z-2)(z^2+4)} dz$ where C: |z| = 1. [8+7]
- 6. (a) Draw graph having the given property or explain why no such graph exists.
 - i. Graph with 4 vertices of degree 1, 1,3and 3
 - ii. Graphs with five vertices of degree 0, 1, 2, 2 and 3
 - iii. Graphs with six vertices each of degree 3
 - iv. Simple Graphs with 4 vertices of degree 1, 1, 3, and 3
 - (b) Prove that number of edges in a bipartite graph with n vertices is at most ($n^2/4$)

[8+7]

|15|

7. Find the bilinear transformation which maps $z_1 = 1, z_2 = i, z_3 = -1$ in to the points $w_1 = 2, w_2 = i, w_3 = -2$ respectively. Find the fixed and critical points of this transformation. [15]

R09

Set No. 4

Code No: A109210201

- 8. (a) Represent the function f (z) = $\frac{1}{z(z+2)^3(z+1)^2}$ in Laurent series with in $\frac{5}{4} \le |z| \le \frac{7}{4}$
 - (b) Define for a complex function (z)
 - i. Isolated Singularity
 - ii. Removable Singularity
 - iii. Essential singularity

[15]

$\mathbf{R09}$

Set No. 1

Max Marks: 75

[15]

Code No: A109210201

II B.Tech I Semester Examinations, December 2011 MATHEMATICS-III

Common to ICE, E.COMP.E, ETM, EIE, ECE, EEE

Time: 3 hours

Answer any FIVE Questions All Questions carry equal marks ****

- 1. (a) P.T. $\int_0^{\alpha} e^{-y^{1/m}} dy = m\Gamma(m)$
 - (b) Express $J_2(x)$ interms of $J_0(x) \& J_1(x)$.
- 2. (a) P.T. $(1 x^2)P_n^1(x) = (n+1)\{xP_n(x) P_{n+1}(x)\}$
 - (b) Express the following interms of legendre polynomials $1+x-x^2$. [15]
- 3. (a) If f = u + iv is analytic in a domain D and uv is constant in D, then prove that f(z) is constant.
 - (b) Find the general and primial values of $\log(1+i\sqrt{3})$. [15]
- 4. Expand $\frac{7z-2}{(z+1)z(z-2)}$ about the point z = -1 in the region 1 < |z+1| < 3 as Laurent's series. [15]

5. (a) Evaluate
$$\int_{c} \frac{z^{3}+z^{2}+2z-1}{(z-1)^{3}} dz$$
 where C: $|z| = 3$
(b) Evaluate $\int_{c} \frac{z^{4}}{(z+1)(z-i)^{2}} dz$ where 'C' is the ellipse $9x^{2}+4y^{2}=36$ [15]

- 6. (a) Draw the undirected graph represented by the adjacency matrix A given below. $\begin{bmatrix} 0 & 1 & 1 & 0 & 0 \end{bmatrix}$
 - $\mathbf{A} = \begin{bmatrix} 0 & 1 & 1 & 0 & 0 \\ 1 & 0 & 1 & 0 & 0 \\ 1 & 0 & 1 & 0 & 0 \\ 0 & 0 & 1 & 0 & 1 \\ 0 & 0 & 0 & 1 & 1 \end{bmatrix}$

(b) Show that the following graph (Figure 2) is not planar. [7+8]

7. (a) By the method of contour integration prove that $\int_{0}^{\infty} \frac{\cos mx}{a^{2}+x^{2}} dx = \frac{\pi}{2a} e^{-ma}$

- (b) Evaluate by Residue theorem $\int_{c} \frac{z^2}{(z-1)^2(z+2)} dz$ where |z| = 3 [8+7]
- 8. Find the bilinear transformation which maps 1+i, -i, 2-i of the z-plane in to the points 0,1, irrespectively of the w-plane. Find the fixed and critical points of this transformation. [15]

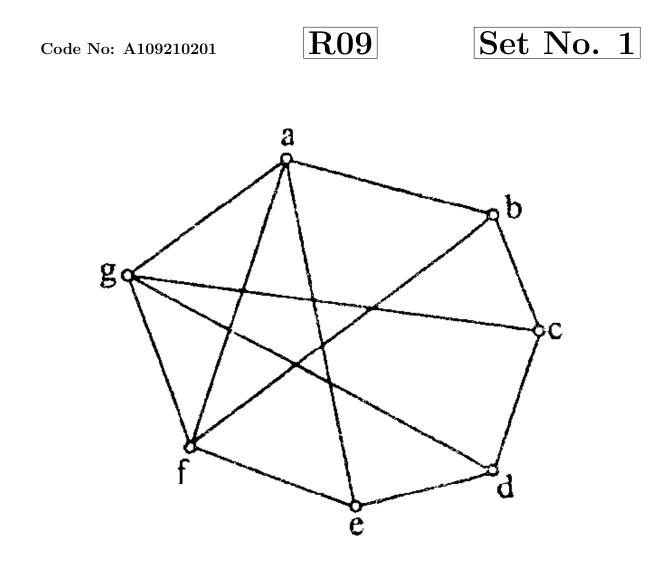


Figure – 2

Code No: A109210201

R09

Set No. 3

II B.Tech I Semester Examinations, December 2011 MATHEMATICS-III Common to ICE, E.COMP.E, ETM, EIE, ECE, EEE Time: 3 hours Max Marks: 75 Answer any FIVE Questions All Questions carry equal marks **** 1. (a) P.T. $P_n^1(-1) = (-1)^{n-1} \frac{n(n+1)}{2}$ (b) Write $T_2(x) + T_1(x) + T_0(x)$ as a polynomial. [7+8]2. (a) S.T. $\int_0^1 (1 - n\sqrt{x})^m dx = \frac{m!n!}{(m+n)!}$ where m&n are the integers. (b) S.T. $\frac{\beta(p,q+1)}{q} = \frac{\beta(p+1,q)}{p} = \frac{\beta(p,q)}{p+q}$ where p>0, q>0 [15](a) Evaluate $\int_{(0,0)}^{(1,1)} ((x-y^2)dx + 2xydy)$ along \mathbf{x}_0 curve $\mathbf{y} = \mathbf{x}$ 3. (b) Evaluate $\int_{x=0}^{z=1+i} \{x^2 + 2xy + i(y^2 - x)\} dz$ along $y = x^2$ [15]4. State and prove Taylor's Theorem of complex function f (z). [15]

5. (a) Find the in- degree and out- degree of each vertex of the following graph (Figure 3).

(b) Show that every complete graph is regular. [8+7]

6. (a) If $W = \phi + i\Psi$ represents the complex potential for an electric field & $\Psi = x^2 - y^2 + \frac{x}{x^2 + y^2}$, determine the function ϕ .





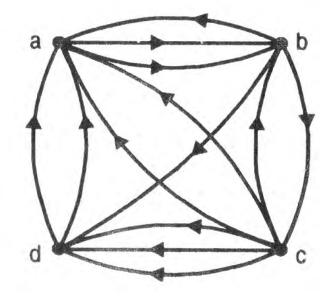


Figure 3:

- (b) If f(z) = u+iv is an analytic function of z & u-y = e^x (cosy-siny) find f(z) interms of z. [15]
- 7. (a) Evaluate $\int_{-\infty}^{\infty} \frac{x^2}{(1+x^2)(x^2+4)} dx$

(b) Evaluate by Residue theorem $\int_{c} \frac{Sinz}{z^{6}} dz$ where C: |z| = 2 [7+8]

8. Find the bilinear transformation which maps $z_1 = 1 - 2i$, $z_2 = 2 + i$, $z_3 = 2 + 3i$ in to the points $w_1 = 2 + 2i$, $w_2 = 1 + 3i$, $w_3 = 4$ respectively. Find the fixed and critical points. [15]
